

INSPIRATION

Moodboard

Creative Thinking

VISUAL

Logo

Color Palette

Typography

Icon/Graphic Elements

Patterns

Photo Treatments

ACTIVATION

Social Media

Merch Mock-ups

Download Files

SECTION 1 STYLE GUIDE COSMOS FLORAL

INSPIRATION



Dreamy Lush





Surreal Blooms


The visuals are all about leaning into surrealism, playfulness and cosmic motifs to create a unique brand. Photography can lean more into whimsy or feel almost like galactic photography. Concepts could be about using florals in unique ways but still be grounded in beauty.

SECTION 2 STYLE GUIDE COSMOS FLORAL VISUAL

C S MOS FLORAL

C&SMOS FLORAL

CSMOS FLORAL CSMOS FLORAL





Cosmos in Orbit symbol— this cosmos flower had a ring of 'orbit' around it emphasis the celestial nature. In the center, dots mirror the stars.





VISUAL		COLOR PALETTE			
CARNATION ORANGE	DAISY WHITE	LILY PINK	DAFFODIL YELLOW	HYACINTH BLUE	ZINNIA GREEN
#FF9678	#F2F1E6	#EF8989	#FFE080	#ASD6D0	#9CA157
SOIL BROWN	LILAC PURPLE	CURRANT RED	MEDALLION YELLOW	RAIN GREY	JUNIPER GREEN
#68403C	#E1C2FF	#72242B	#AE7D22	#597C7A	#253A32







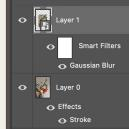




When using photos for backgrounds/treatments- you can add a cut-out blur effect in photoshop.

- Outline a section of the photo using the box magic wand.
 Cut, copy, paste to put the square on a new layer.
- 2. Add a gaussian layer:






If needed a 1pt stroke around the cut-out.
















































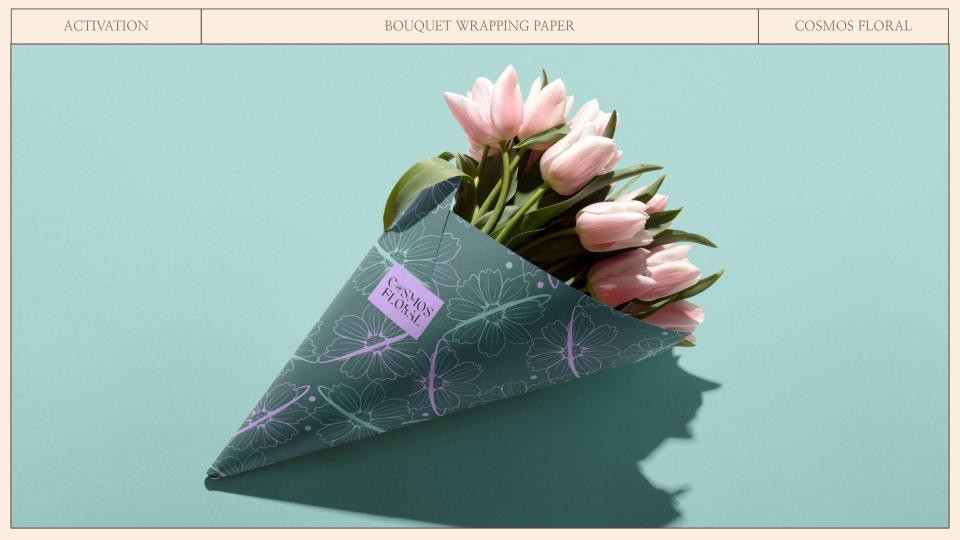














LE GUIDE

DOWNLOAD